# Orion 1.1/1.6 Dual Flush 12" Round, Standard Height (ADA), Toilet Combination, Left-Hand Flush

**Product Specifications** 

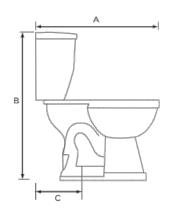
#### **Features**

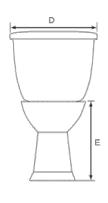
- · Grade A Vitreous China
- Round, Standard Height of 15-1/2"
- 2" Fully Glazed Trapway
- · Siphon Jet Action Flushing
- Low Consumption of 1.1/1.6 GPF
- 12" Rough-In
- Top Flush Activator in Chrome
- · Available in White Only
- · Mainline Toilet Seat Sold Separately

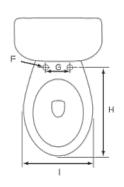
## **Certifications**

- IAPMO cUPC
- US EPA WaterSense
- ASME A112.19.2
- CSA B45.1-18















| To<br>Submit | Bowl     | Tank     | Α       | В        | С   | D   | E       | F    | G      | н       | 1    |
|--------------|----------|----------|---------|----------|-----|-----|---------|------|--------|---------|------|
|              | MLS10010 | MLS10421 | 29-1/3" | 31-1/3"" | 12" | 18" | 15-1/2" | 1/2" | 5-1/2" | 18-1/2" | 25"" |



All dimensions listed are nominal. Mainline® reserves the right to make product and material changes at any time without notice.

# Orion 1.1/1.6 Dual Flush 12" Elongated Comfortable Height (ADA), Toilet Combination, Left-Hand Flush

**Product Specifications** 



#### **Features**

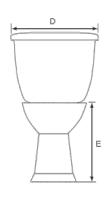
- · Grade A Vitreous China
- Elongated, ADA Comfortable Height of 17"
- 2" Fully Glazed Trapway
- · Siphon Jet Action Flushing
- Low Consumption of 1.1/1.6 GPF
- Tank Equipped with Fluidmaster<sup>TM</sup> 400A Ballcock
- 12" Rough-In
- · Top Flush Activator in Chrome
- · Available in White Only
- · Mainline Toilet Seat Sold Separately

### Certifications

- IAPMO cUPC
- US EPA WaterSense
- ASME A112.19.2
- ADA ANSI A117.1















| To<br>Submit | Bowl     | Tank     | Α       | В       | С   | D   | E   | F    | G      | н       | 1       |
|--------------|----------|----------|---------|---------|-----|-----|-----|------|--------|---------|---------|
|              | MLS10008 | MLS10421 | 29-1/3" | 32-5/8" | 12" | 18" | 17" | 1/2" | 5-1/2" | 18-1/2" | 14-1/2" |



All dimensions listed are nominal. Mainline® reserves the right to make product and material changes at any time without notice.

# Orion 1.1/1.6 Dual Flush 12" Elongated, Standard Height, Toilet Combination, Left-Hand Flush

**Product Specifications** 



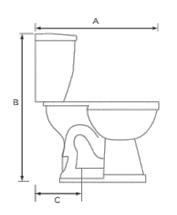
#### **Features**

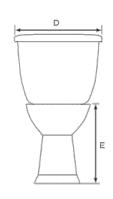
- Grade A Vitreous China
- Elongated, Standard Height of 15-1/2"
- 2" Fully Glazed Trapway
- · Siphon Jet Action Flushing
- Low Consumption of 1.1/1.6 GPF
- 12" Rough-In
- Top Flush Activator in Chrome
- Available in White Only
- Mainline Toilet Seat Sold Separately

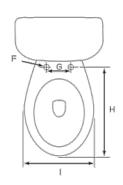
### **Certifications**

- IAPMO cUPC
- US EPA WaterSense
- ASME A112.19.2















| To<br>Submit | Bowl     | Tank     | Α       | В        | С   | D   | E       | F    | G      | н       | 1    |
|--------------|----------|----------|---------|----------|-----|-----|---------|------|--------|---------|------|
|              | MLS10010 | MLS10421 | 29-1/3" | 31-1/3"" | 12" | 18" | 15-1/2" | 1/2" | 5-1/2" | 18-1/2" | 25"" |



All dimensions listed are nominal. Mainline® reserves the right to make product and material changes at any time without notice.