## Lynx 1.6 Elongated, Two-Piece, Comfortable Height (ADA), 12" Left-Hand Flush

# MAINLINE\*

### **Product Specifications**

#### **Features**

- · Grade A Vitreous China
- ADA Compliant, 17" Height
- 2" Fully Glazed Trapway
- · Siphon Jet Action Flushing
- Low Water Consumption of 1.6 GPF
- · Color Matched Tank Lever
- · Available in White or Biscuit
- 12" Rough-In
- Mainline Toilet Seat Sold Separately

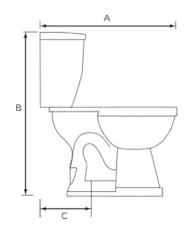
#### Certifications

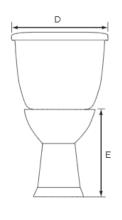
- IAPMO cUPC
- ASME A112.19.2
- ADA ANSI A117.1
- 1000g MaP Rating

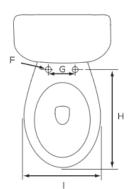


MLS031-027

MLS012-008













Bowl	Tank	Α	В	С	D	E	F	G	Н	ı
MLS10008	MLS10012	29-1/3"	32-5/8"	12"	18"	17"	1/2"	5-1/2"	18-1/2"	14"
MLS10027	MLS10031									



All dimensions listed are nominal. Mainline® reserves the right to make product and material changes at any time without notice.

## Lynx 1.6 Elongated, Two-Piece, Standard Height, 12" Left-Hand Flush

**Product Specifications** 



#### **Features**

- · Grade A Vitreous China
- Standard Height of 15-1/2"
- 2" Fully Glazed Trapway
- · Siphon Jet Action Flushing
- Low Water Consumption of 1.6 GPF
- · Color Matched Tank Lever
- · Available in White or Biscuit
- 12" Rough-In
- Mainline Toilet Seat Sold Separately

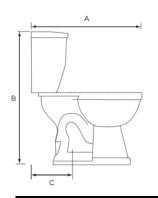
#### Certifications

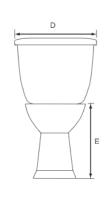
- IAPMO UPC
- ASME A112.19.2
- 800g MaP Rating

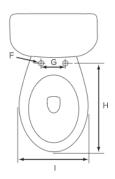


MLS031-029

MLS012-010













Bowl	Tank	Α	В	С	D	E	F	G	н	1
MLS10010	MLS10012	29-3/8"	31"	12"	18-1/4"	15-1/2"	1/2"	5-1/2"	18-1/2"	14-1/2"
MLS10031	MLS10029									



All dimensions listed are nominal. Mainline® reserves the right to make product and material changes at any time without notice.