Lynx 1.6 Elongated, Two-Piece, Standard Height, 12" **Right-Hand Flush**

Product Specifications

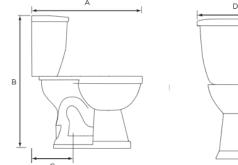


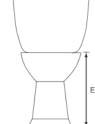
Features

- Grade A Vitreous China
- Standard Height of 15-1/2"
- 2" Fully Glazed Trapway
- Siphon Jet Action Flushing
- Low Water Consumption of 1.6 GPF
- Color Matched Tank Lever
- Available in White Only
- 12" Rough-In
- Mainline Toilet Seat Sold Separately

Certifications

- IAPMO UPC
- ASME A112.19.2
- 800 MaP Rating









MLS013-010

Bowl	Tank	Α	В	С	D	E	F	G	Н	1
MLS10010	MLS10013	29-3/8"	31"	12"	18-1/4"	15-1/2"	1/2"	5-1/2"	18-1/2"	14-1/2"



All dimensions listed are nominal. Mainline® reserves the right to make product and material changes at any time without notice.

Contact your sales representative for more information or visit our website at mainlinecollection.com

Lynx 1.6 Elongated, Two-Piece, Comfortable Height (ADA), 12" Right-Hand Flush

Product Specifications

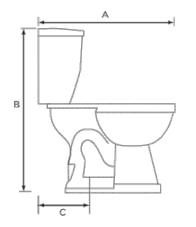


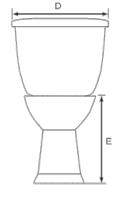
Features

- Grade A Vitreous China
- ADA Compliant, 17" Height
- 2" Fully Glazed Trapway
- Siphon Jet Action Flushing
- Low Water Consumption of 1.6 GPF
- Color Matched Tank Lever
- Available in White Only
- 12" Rough-In
- · Mainline Toilet Seat Sold Separately

Certifications

- IAPMO UPC
- ASME A112.19.2
- ADA ANSI A117.1
- 1000g MaP Rating







Bowl	Tank	Α	В	С	D	E	F	G	Н	I
MLS10008	MLS10013	29-1/3"	32-5/8"	12"	18"	17"	1/2"	5-1/2"	18-1/2"	14"



All dimensions listed are nominal. Mainline® reserves the right to make product and material changes at any time without notice.

Contact your sales representative for more information or visit our website at mainlinecollection.com

Lynx 1.6 Round, Two-Piece, Standard Height, 12", Right-Hand Flush

Product Specifications

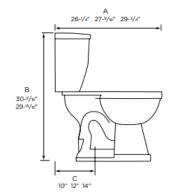
Features

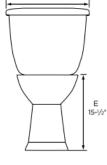
- Grade A Vitreous China
- Standard Height of 15-1/2"
- 2" Fully Glazed Trapway
- Siphon Jet Action Flushing
- Low Consumption of 1.6 GPF
- Color Matched Tank Lever
- Available in White Only
- Mainline Toilet Seat Sold Separately

Certifications

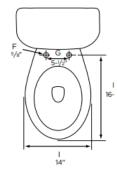
- IAPMO cUPC
- ASME A112.19.2
- ADA ANSI A117.1
- 800g MaP Rating







D 19-1/2" 17-15/16'





MLS013-011



Bowl	Tank	Α	В	С	D	E	F	G	Н	1
MLS10011	MLS10013	27-3/8"	31-1/8"	12"	18-1/4"	15-3/8"	1/2"	5-1/2"	16-1/2"	14-3/4"

Contact your sales representative for more information or visit our website at mainlinecollection.com